Open Immunization Software Immunization Data Quality Assurance

VERSION: 1.0 REVISION DATE: June 16, 2011

Approver Name	Title	Signature	Date

Contents

Section 1. Overview	1
Section 2. DQA Setup and Configuration Flow	3
Section 3: System Integration	4
Section 4. DQA Record Flow	7
Section 5. DQA Internal Process	10
Section 6. Development Process	12
Section 7. Revision History	21

Section 1. Overview

1.1 Purpose

Data Quality is just one step in a larger process of accepting, matching and importing data. The goal of Data Quality is to standardize and automate data quality functions in order to improve overall through put while increasing data quality.

1.2 Message Validation

Every message received by the IIS must be verified to meet minimum registry standards. This process is called Message Validation. The table below shows typically tasks performed in validation and examples of problems that can be screened in this process:

Verify Message:	Example of Potential Problem
Is in HL7 format.	Message received is comma separated value format (CSV).
Has all fields required by HL7.	The patient first name field is empty.
Has all fields required by IIS.	The vaccination location facility id is not indicated.
Is internally consistent.	Vaccination is administered before patient's date of birth.

Message Validation is well handled by integration engines such as Rhapsody. They can verify and ensure that the minimum standards are maintained for every message received.

1.3 Data Quality

Data Quality takes validation to the next step. Many issues that affect data quality cannot be seen in just one message but instead become clear when looking at a cohort of submitted records. The aim of Data Quality is to spot trends and larger patterns that point to areas that need attention. In addition Data Quality has more information about specific submitter practices and tailors the analysis appropriately. Here is a table showing the different areas data quality looks:

Review Message Batch:	Example of Potential Problem
Ensure that all required but may be	One submitter never sends patient phone number
empty fields are sent as often as	although they are known to record it in their EHR.
expected for a particular submitter.	
Ensure data being recorded reflects	One submitter consistently reports historical OPV
expected vaccination practice.	vaccinations but never reports historical IPV. OPV is not
	longer administered in the US, probably a coding issue
	and OPV is really IPV.
Ensure that serious problems with a	One submitter sends in over 1,000 messages but nearly
batch of messages can prevent that	all the messages fail because of unrecognized
batch from being submitted.	vaccination codes. The message should be blocked
	automatically and the problem solved before continuing.

Enforce data quality process by only allowing through batches that come from submitters approved for production.

One submitter is found to have serious data quality problems and has their account suspended. They can still submit data normally but it is not being processed into production until the problems are fixed.

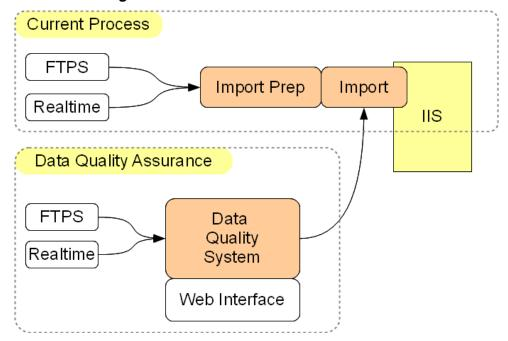
The data quality process has a different paradigm than message validation that allows it to:

- Handle data from different providers differently depending on data quality issues encountered in the past and what kind of data is expected.
- Review an entire batch for problems.
- Apply more vaccination specific rules and knowledge to a single message.
- Monitor and report back to submitters and IIS admin staff on the status of imports on a submitter level.

In addition the data quality process can be easily adapted to:

- Map submitter code values (such as provider ids and vaccinator ids) into IIS required values.
- Map non-standard format variations to IIS standards.

1.3 Overview Diagram

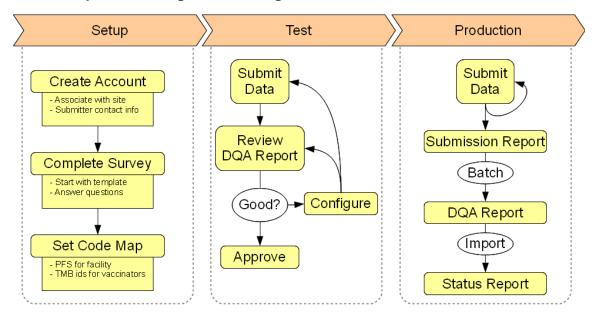


1.4 Current Process

The current process is manual and requires moving a set of batch files through several

Section 2. DQA Setup and Configuration Flow

2.1 DQA Setup and Configuration Diagram



2.2 Setup Phase

The setup phase includes a process for collecting data about the providers interface and setting up the interface profile. At this point no data has yet been submitted and little is known about the interface. Ideally this process can be completed in large part by the provider but in most cases this will probably be completed by IIS admin staff in consultation with the provider.

2.3 Test Phase

Once the account is setup data should be submitted. At this point the data cannot be accepted until it has been thoroughly reviewed. From a software interface point this stage looks like the next stage, Live. The data should come from the provider's production system and should be sent on a regular basis, as if they were indeed reporting to the registry. This gives the IIS the opportunity to iron out all the interface configuration issues and work with the provider to fix any problems found.

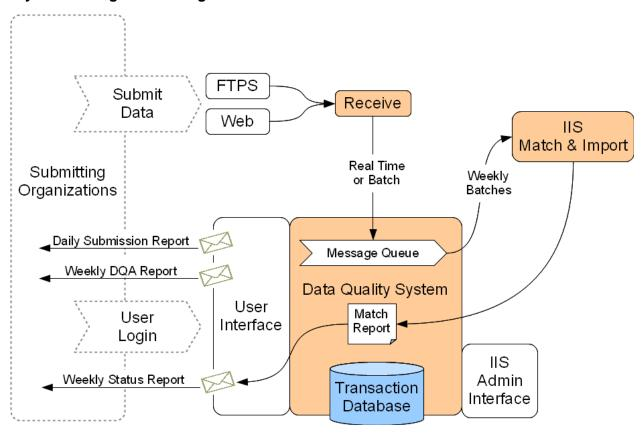
2.4 Production Phase

Once the interface is configured properly and all the data quality issues have been resolved, IIS admin staff can "flip a switch" and send the data to production. (IIS admin staff can decide exactly what data submitted previously is submitted.) At this point the process should move ahead

smoothly as a series of submissions, daily reports, data quality reports, and status reports. When new problems are seen the interface may taken back to the review stage.

Section 3: System Integration

3.1 System Integration Diagram



3.2 Submitting Organization View

The submitting organization needs a unified interface that:

- 1. Easily accepts data for processing.
- 2. Gives clear reports on status or processing and if there are any errors and issues.
- 3. Provides clear direction on how to solve problems when they occur.

DQA would be design to handle the bulk of interaction with the provider. The data would be submitted to Rhapsody through FTP or Web upload. In the future a real-time interface to Rhapsody may be available. This data would then be sent to DQA for initial receiving.

The submitter would be updated on the submission the next day with details on what was submitted and its processing status. This email would indicate how many records were received, if there were any errors, and a note about when the data would actually be processed. No message specific data would be in the email but the provider could login to DQA to get more details in a secure manner.

The next week, when all the submitted data is batched together and prepared for IIS submission, the provider would get another email with a data quality report with detailed information about how the data is looking. Soon after this, perhaps the same day, the data would be submitted to the IIS for import.

After the IIS imports the data a status report would be sent back to DQA to be linked and saved with the submitted data. The submitter would be notified by email with a final status report and would know that the match report could now be downloaded from DQA.

This process would be built to keep submitters informed and involved. That way they can be the first to see and respond to data quality issues that are found. All the information that submitters see would also be available to IIS admin staff who can assist in the process.

3.3 Rhapsody Integration with DQA

Rhapsody would receive the data normally and then pass it directly to DQA without modification. This interface would be able to process batch or real-time and would send immediately to DQA.

DQA would release in batches data received as appropriate back to Rhapsody. The data would be guaranteed to meet the IIS standards and should pass through the message checks without a problem. The Rhapsody message checks developed in Stage 1 will remain in place to ensure that DQA is operating correctly.

3.4 DQA Process

Internally DQA will place all messages in a Message Queue. Not all messages placed in the queue are destined to be submitted to the IIS. The following situations will cause a message to be held in the queue and not batched to be sent to the IIS:

- The message failed validation checks and does not meet the IIS minimum standards.
- The message is from a submitter who has not been approved for production. The data will be included in data quality reports but no messages will be submitted.
- The message is from a submitter who has been approved for production, but the entire batch has too many data quality issues to pass minimum standards for the IIS, and is being held until reviewed by IIS admin staff.

DQA will be a web application with views for both submitters and the IIS import managing staff. This interface will allow for viewing reports, status and for stopping or allowing batches to proceed.

3.5 IIS Match Report

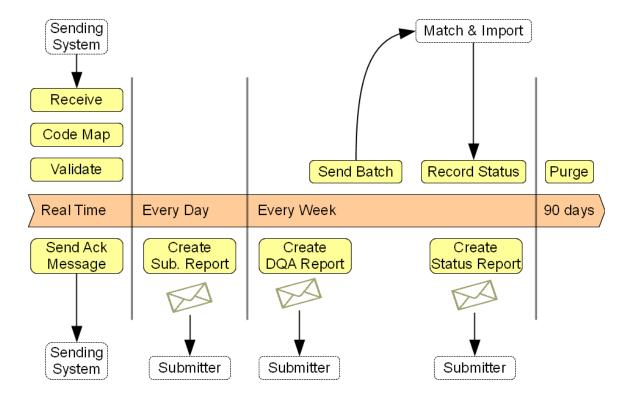
Some IIS can supply a report indicating the match success for each patient. DQA will be able to accept these match reports and record them for each message submitted. The submitter will be able to download this report or view details about how the matching went. DQA will be able to show trends on how the matching is going and highlight submitters who have poor match rates. The IIS can then use DQA to see where data quality problems are and point the way for the submitter to fix the problems.

Section 4. DQA Record Flow

Providers submitting to the IIS need a real-time interface but some registries require or prefer batched data. In addition, the Data Quality process requires that data be put in batches in order to find batch level data quality problems. The solution is for DQA to have a real-time front end which collects the messages into weekly batches. These batches would form the basis for DQA reports and import batches. This section shows the how the records will flow through the message queue.

Note: Originally this was developed to support ImmTrac, which required weekly batches of data. This is not a requirement of DQA. DQA will be configurable so that data can be sent for import monthly, weekly, daily or immediately. This section assumes a weekly submission for all submitters.

4.1 Record Flow in Message Queue



4.2 Initial Inbound Process

Providers could send data whenever they wanted; once a week, once a day, or throughout the day. All messages would be replied to immediately and saved. Here is how the process would work:

- Data would be received in real-time from Rhapsody.
- Each file would be processed based on the settings made for each provider.
- Local values can be code mapped into IIS standard values. (This is needed for facility ids and vaccinator ids.)
- Each message would be validated for minimum registry requirements for format and content.
- An acknowledgment message would be created and sent back indicating if the message was accepted or not.
- The original message texts are saved but only those that were accepted are considered as candidates for being passed to Match & Import.

4.3 Daily Processing

Providers who submitted data will receive a short email report the next day indicating that data was received and a short report on its status. This information will also be available to view on the DQA application. This report:

- Will be sent to every provider who submitted data the previous day unless that provider account is configured not to do this.
- Report will indicate how many messages were sent in, how many were accepted, and other high level details.
- No patient data or other specific information will be included.
- Submitter can go to the DQA interface, login and view details.
- IIS admin staff can review daily reports, logs and details.
- IIS admin staff can receive summary email indicating all who submitted during previous day.

4.4 Weekly Processing

At the start of a new week all the data will be prepared for import. Every provider that submitted data will receive a Data Quality report that summarizes what was submitted and the level of data quality found. If the interface is live then the data will be queued for sending to Match & Import. The timing of this will depend on the status of the provider's data quality:

 Providers who have consistently demonstrated high data quality can be configured by the IIS to have their data imported immediately or very shortly after the Data Quality report is created.

- Providers who have had serious data quality problems can be automatically delayed up to 4 days to allow IIS admin staff time to review the Data Quality report.
- Batches that have serious data quality problems can be delayed or removed from the processing queue.

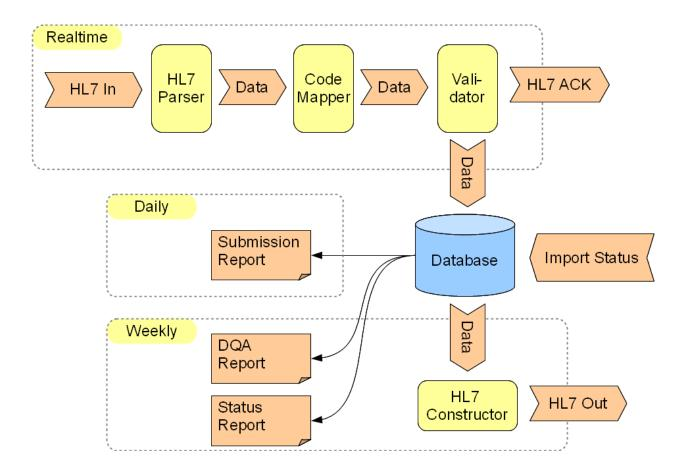
This process will ensure that all data received for Match & Import is thoroughly reviewed. The Match & Import process will return a file indicating any errors and how the matching went. This data will be feed back into DQA in order to complete the data quality picture. A final report with the status will be sent to the provider. The provider may login to DQA and download the match report.

4.5 Purge Processing

According to the IIS data retention policies, the received messages and specific data will be deleted at 90 days. Summaries of the weekly data quality will be kept so that trend reporting can be kept.

Section 5. DQA Internal Process

5.1 Diagram



5.2 Database

The database will store HL7 messages, message data, provider configuration details, submitter profile information, interface status, and DQA summary details. Message details will be deleted at 90-days according to the IIS's record retention policy, but summary details will be retained in order to support trend reports.

5.3 Initial Inbound Processing

The realtime interface will receive and respond to messages individually and message validation based on the configuration for each provider. This will replicate some of the validation done in Rhapsody but can be fine tuned to meet what is expected from each provider. This will ensure a higher level of message compliance.

5.4 Daily Processing

Every day DQA would notify providers about the data that was sent the day before. This will provide a critical communication point back to the provider who may not be reviewing or seeing the acknowledgements returned.

5.5 Weekly Processing

A set of processes will run each week, starting with a DQA report, then a submission of live data for Match & Import, and then finished by storing the import status from the Match & Import process.

Section 6. Development Process

The development of this system should be done in functional stages. Each improvement adding functionality to the system, but at each point the system continues to operate.

6.1 Project Phases

The DQA development will be seen has having three distinct phases:

- Phase 1: Create core architecture and basic functionality.
- Phase 2: Complete vision build out core desired functionality
- Phase 3: Minor improvement to functionality, system wide performance tuning, long term maintenance.

Phase 1 is currently underway with one developer on the project. Phase 2 can include additional developers and the amount of work completed can be accelerated. Phase 3 will require consistent IT support but a software developer resource that is permanently tasked to the project at least part time.

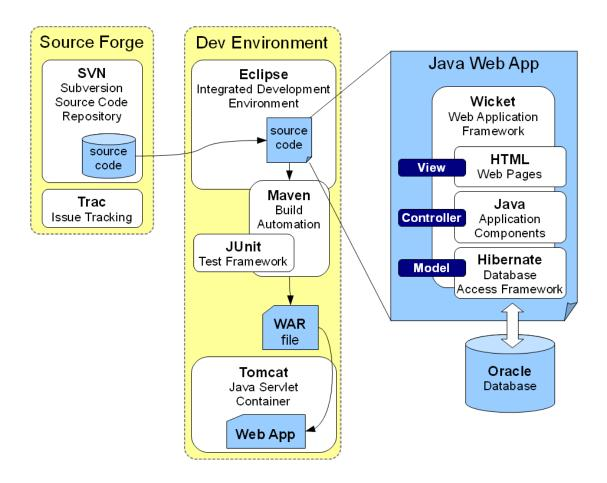
6.2 Phase 1: Build Core Application

The core architecture is currently being built. A summary of the tasks is given below:

Functional Stage	Description
A: Establish Technical Architecture Completed	The messages are accepted and saved in real-time in the database. DQA is not a part of the import flow, but rather receives a copy of the processed data. The data is not parsed, mapped or validated. No acknowledgment message is generated.
B: HL7 Message Parser for DQA Completed	Message can be parsed and saved to database in its individual components. IIS admin staff can now start to run ad hoc queries to produce reports of data received.
C: Customized Configuration by Provider In Development	Provider custom codes can be mapped to standard values.
D: Message Validation In Development	Message can now be validated against a basic set of rules and an acknowledgment message can be generated.
E: Rebuild Message for Rhapsody July 5, 2011	Messages can be batched and sent out in HL7 format for processing. Only providers configured as live are exported. This functional level will allow the DQA to be brought in as part of the import process and used as a batching mechanism and as a place to review data quality using ad hoc reports.
F: Generate DQA July 19, 2011	Now a DQA report can be created. At this level it is not automatically sent but must be viewed on the DQA web application itself. This replaces the ad hoc querying to verify data quality. IIS admin staff will

still have to run report and verify each week.

Technologies Used



Source Code Repository	Subversion source code repository, final location has not yet
	been determined, perhaps SourceForge
Issue Tracking	Trac on SourceForge is currently being used
Integrated Development	Eclipse is currently being used, but development is not
Environment	locked into this, other dev environments would be equally
	acceptable.
Build Automation	Maven provides an automated build process, simplifies
	development setup as well
Unit Test	JUnit is a standard for Java applications and is well
	supported by Maven and other tools
Web Server	Targeted for deployment on Tomcat but should work on most
	java servlet engines
Software Language	Java has wide support and can be easily supported by most
	modern operating systems

Web Application Framework	Wicket is an Apache open source framework that cleanly separates the MVC layers. This framework will separate the business logic from the view so it is easier to "dress up" the application without knowing Java. Will also dovetail with Hibernate.
Database Access	 Hibernate connects the java object world with the database relational mapping, speeding up development. More importantly it will help application support different types of databases with minimal work.
Database	Oracle is the target for this application but it will also run on an alternate database for standalone use. Hibernate will support a simple migration to other databases.

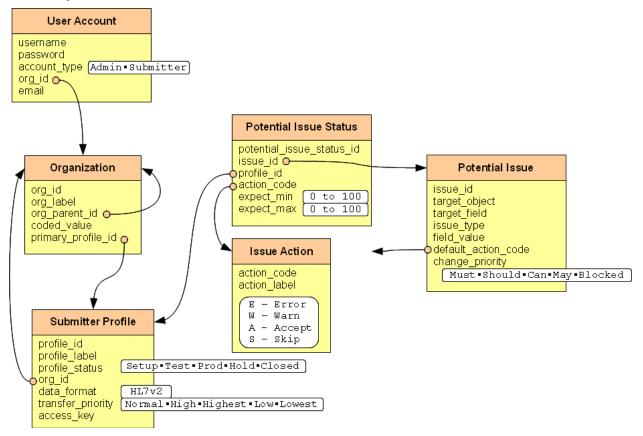
Release Cycle

Development is following a rapid application design pattern with 2 week functional releases. Every two weeks a new functional version of the application is completed and ready to be installed and tested. Functionality that cannot be completed in two weeks is broken into smaller functional pieces that are put together over several cycles. At each stage requirements can be modified as the application evolves.

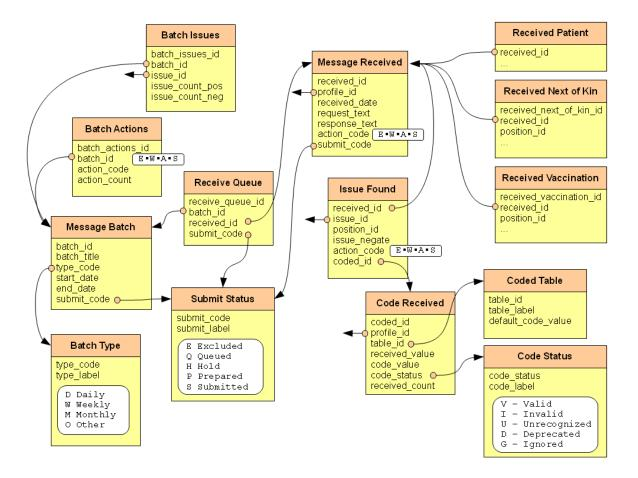
Database Schema

The initial database schema has been designed, and is ready to support 90% of the expected functionality for Phase 1 and Phase 2. Here is the current database design:

ERD Page 1



ERD Page 2



6.3 Phase 2: Complete Vision

User Interface

Database Object	Associated UI Function
User Account	• Login
	Admin select organization
	Password reset
	Admin create/edit user account
Organization	Add/edit organization
	Organization import or linking functionality
Submitter Profile	Create/edit submitter profile
	Download/upload profile settings in XML
Potential Issue	Edit default action and change priority of issues
Potential Issue Status	Profile survey to ask expected issue levels

Message Received	 View lists of messages received by profile by day
Patient	View summary of messages received by profile
Vaccination	View message details and data received
Next of Kin	
Issue Found	View issues found for a given message
Code Received	View list of codes received by profile by code table
	Edit code received status
	Reset received counts
	Add code received status one-by-one
	Upload codes received
	Download codes received
	View messages with issues associated with a code received
Code Table	View list of code tables
	Edit default value
	View default code values
Message Batch	View a list of batches for a profile for a particular status
	View list of messages received in a batch
	Change message batch status
Batch Issues	View list of batch summaries for profile
Batch Actions	·
Vaccine Product	Edit/add vaccine products
	Download/upload XML formatted values
Vaccine CPT	Edit/update CPT codes
	Download/upload XML formatted values
Vaccine CVX	Edit/update CVX codes
	Download/upload XML formatted values
Vaccine MVX	Edit/update MVX codes
	Download/upload XML formatted values
Application Settings	Edit/update application settings

Functionality Changes

Message Acceptance	Create standard Web Service interface (as defined by CDC)
	Create other customer incoming interfaces as needed
Message Sending	Create custom outgoing interfaces as needed
	Automatic message holding for batches that exceed
	threshold for warnings/errors
Emails	Daily submission email summaries
	Weekly data quality summaries

	Status reports when appropriate
Purge	Automatic purging of personal identifiable information
	•

ImmTrac Specific Improvements Not Currently Planned

ImmTrac Match Status	 Interface for accepting match reports and saving them on the original messages sent in Interface to allow providers to view and download match reports Status email to be sent when match report is available Report summarizing how well a submitted data is matching
Submitter management	Better integration with current process for tracking submitters

Possible Improvements for NMSIIS

HL7 Message	Support specific NM requirements (such as insurance	
	segment)	
Submission Process	Integrate with ideal submission process	

6.4 Phase 2 Estimated Level of Effort

Phase 1 Work Completed so far	114 hours – ImmTrac development project, work completed from April – June 16, 2011.
Phase 1 Work Estimate for remaining development	180 hours – ImmTrac development project, all work under this contract must be completed by July 31, 2011. Final system must be functional and integrate into import process.
Phase 2 Development	Estimated 300 hours – Not currently scheduled, assumes build out of at least 90% of the complete vision detailed in this document. Partial development is possible, for core development assume that each bullet point is 7 hours of work. Some items are longer and some are shorter but this is a good rule of thumb.
Phase 2 Integration	Estimated 100 hours for developer – Some time will need to be given to address specific issues of integration when integrating with the next registry after ImmTrac in Phase 1. Once DQA has been integrated with several registries this integration time should be quite reduced.

Phase 2 Documentation	Estimated 100 hours – Not currently scheduled, the application needs to be documented and user guides written.
Phase 2 Software Quality Assurance	Estimated 100 hours – Not currently scheduled, software needs to be tested to assure it is working correctly. This task could be taken on by state health department

.

Section 7. Revision History

Version	Date	Name	Description
1.0	06/16/2011	Nathan Bunker	Created document